
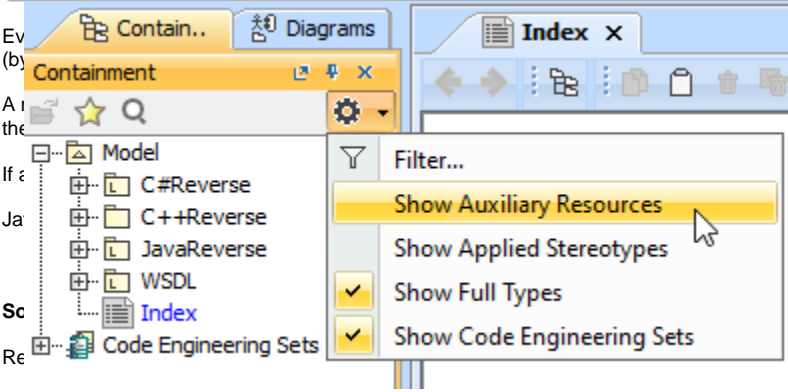


Java Referenced Types

Java built-in types are used from the UML Standard Profile, which is automatically loaded with every new project.

**Show Auxiliary Resources**
The UML Standard Profile by default is hidden. If you want to see it, select **Show Auxiliary Resources** in the **Model Browser**.



The screenshot shows the 'Model Browser' window with a tree view containing 'Model', 'C#Reverse', 'C++Reverse', 'JavaReverse', 'WSDL', 'Index', and 'Code Engineering Sets'. A context menu is open over the 'Index' node, showing options: 'Filter...', 'Show Auxiliary Resources' (highlighted), 'Show Applied Stereotypes', 'Show Full Types', and 'Show Code Engineering Sets'.

created into a project and referenced in the CES reference path


class path is the boot class path taken from the JVM on which

in **Sorting reversed classes according to the classpath**.

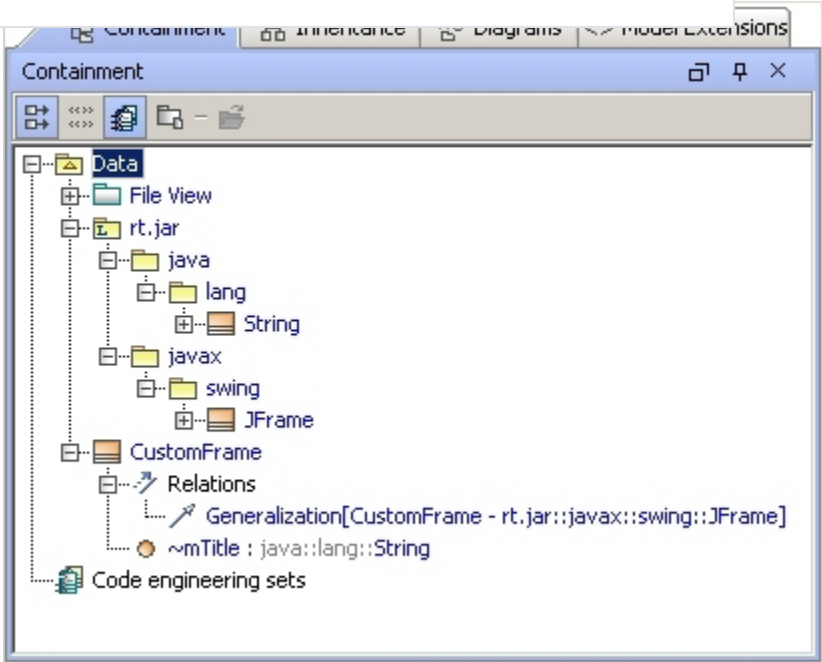
the *Default* package.

types.

The figure below shows how the reverse result of the following java code is represented:

**Example**
Java code

```
import javax.swing.*; public class CustomFrame extends JFrame { String mTitle; }
```



Sample: The String, JFrame and CustomFrame classes location after reverse

- Related Pages:**
- [Java Referenced Types](#)
 - [Mapping to UML Rules](#)