

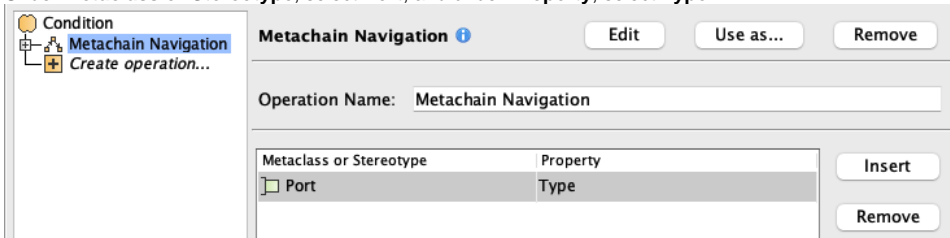


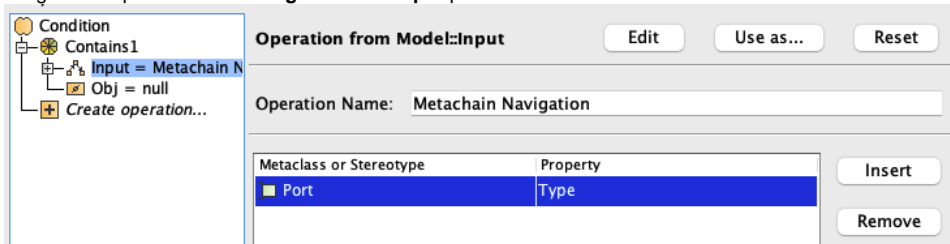
Case 1. Coloring Ports by Type using Contains operation

To color ports by their type

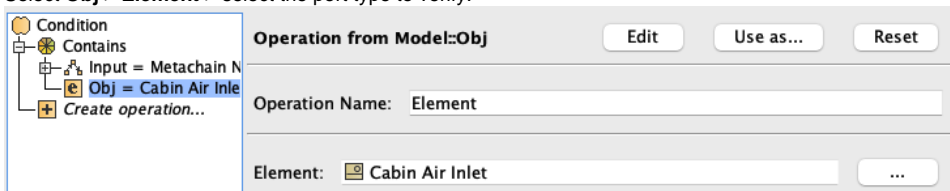
1. Create a **Legend** and a **Legend Item**.
2. Right-click the **Legend Item** to open its **Specification window**.
3. Click three dots  next to the **Adornment** property to **specify it**. Click **OK**.
4. Click three dots  next to the **Elements by Condition** property to edit it. **Elements by Condition** dialog opens.
5. Select **Create operation > Metachain Navigation**.
6. Click **Insert**.
7. Under **Metaclass or Stereotype**, select **Port**, and under **Property**, select **Type**.



8. Select **Create operation > Operation from Model > Contains**.
9. Drag-and-drop **Metachain Navigation** onto **Input** parameter.



10. Select **Obj > Element** > select the port type to verify.



11. Click **OK**.

Sample model

The model used in these examples is the *Case Studies for Querying the Model* sample model. To open this model, you need to download [case studies for querying the model.mdzip](#).