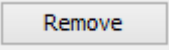


Removing keyboard shortcuts from Macro

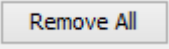
To remove a keyboard shortcut


1. Open either the (i) **Environment Options** or (ii) **Macro Information** dialog.
2. Select a keyboard shortcut from the **Current keys** box.
3. Click . The selected keyboard shortcut will be removed from the **Current keys** box.



You can also remove a keyboard shortcut through the **Environment Options** dialog by clicking **Options > Environment > Keyboard** on MagicDraw main menu.

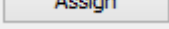

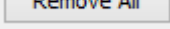
To remove all keyboard shortcuts

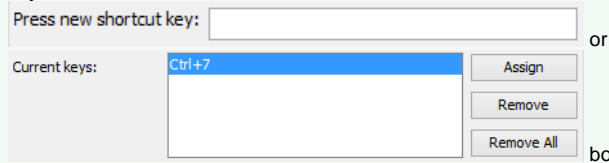
1. Open either the (i) **Environment Options** or (ii) **Macro Information** dialog.
2. Click . All keyboard shortcuts will be deleted from the



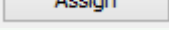
box.



- The , , and  buttons in the **Macro Information** or **Environment Options** dialog will be disabled if there is no keyboard shortcut either in the



box.

- The  button will be enabled if the new keyboard shortcut entered has not been assigned to any other macro. You can assign more than one keyboard shortcut to a macro.