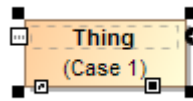


# Creating a property holder

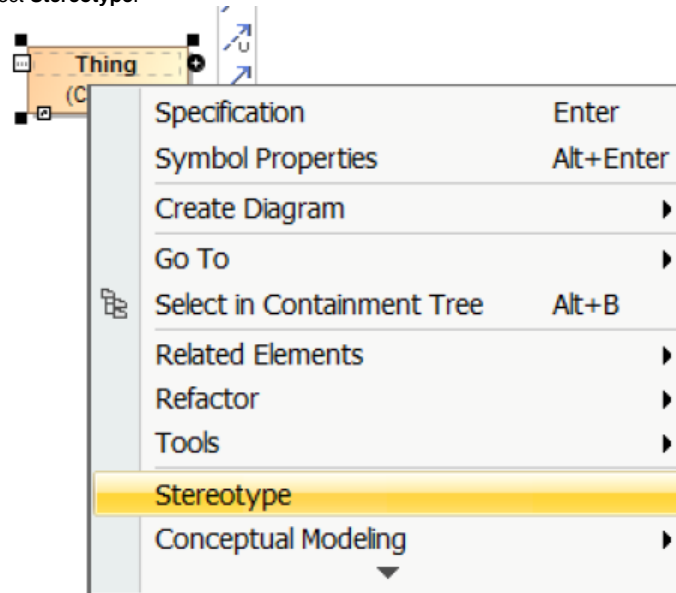
To create a property holder (UML class stereotyped as «Anything»)

1. Create a UML class (named *Thing*).



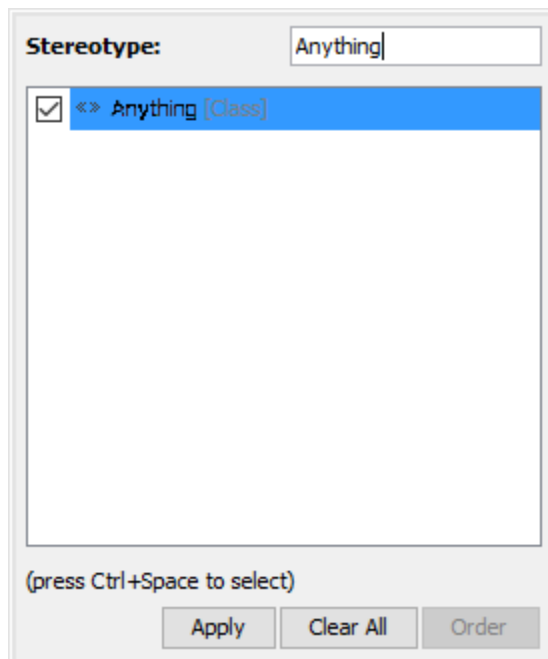
A UML class.

2. Right-click the UML class and select **Stereotype**.



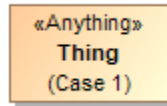
Selecting the class' Stereotype shortcut menu.

3. Type *Anything* in the search box.
4. Select the **Anything** stereotype.
5. Click **Apply**.



Selecting the Anything stereotype for the class.

The «Anything» stereotype will be applied to the class.



The «Anything» stereotype applied to the UML class.

#### Related page

- [Usage](#)