
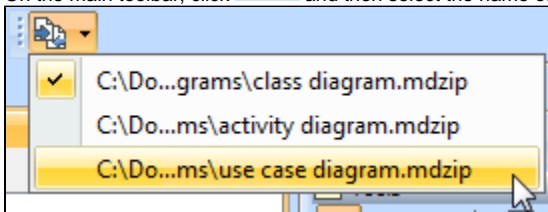


# Working with multiple projects

You may need to manage several projects at the same time, and MagicDraw allows you to do that easily. All open projects are held in separate workspaces. Different active projects may exchange data. Entities from one project can be copied or moved to another.

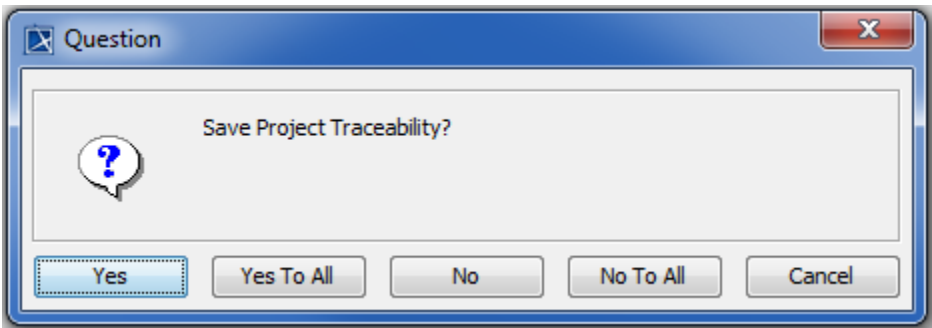
To switch between open projects, do one of the following

- From **File** menu, select **Switch Projects** and then click the name of the project you want to switch to.
- On the main toolbar, click  and then select the name of the project you want to switch to.



To close all open projects

- Select **Close All Projects** from the **File** menu. The **Question** message appears.



Choose the way your projects will be closed:

<b>Yes</b>	The project you are currently closing will be saved (its name appears in the question). The dialog is displayed again when the next project closes.
<b>Yes To All</b>	Save all projects without prompting. The <b>Save</b> dialog will not appear for each open project.
<b>No</b>	Project you are currently closing will not be saved. The dialog is displayed again when the next project closes.
<b>No To All</b>	All the projects will be closed without saving or further prompting.
<b>Cancel</b>	Cancel saving projects.

To exchange model elements between open projects

- Use the **Cut**, **Copy**, and **Paste** commands from the **Edit** menu or the selected element's shortcut menu, or the appropriate shortcut keys: Ctrl + X, Ctrl + C, Ctrl + V.

### Rrelated pages

- [Creating projects](#)
- [Project Properties dialog](#)