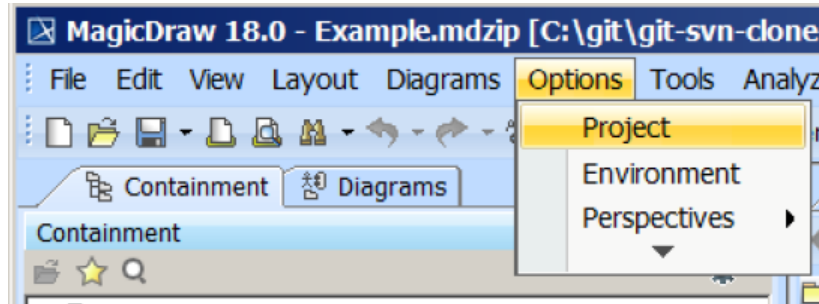


# Setting the OWL import catalog in MagicDraw


The OWL import catalog must be set for a MagicDraw project if an XML catalog is used to import an ontology model.


To set the OWL import catalog to the XML catalog file for the desired external ontologies

1. Click **Options > Project**.



The Concept Modeler's Options menu.

2. Select **General > Concept Modeling**.
3. Click in the field next to **OWL Import Catalog**.
4. Click the  button.
5. Select the XML catalog file.
6. Click **Open**.

 **Path Variables**  
The Path variables dialog window may appear. If it does, click **Use Selected**.

8. Click **OK**.

## Related pages

- [Usage](#)