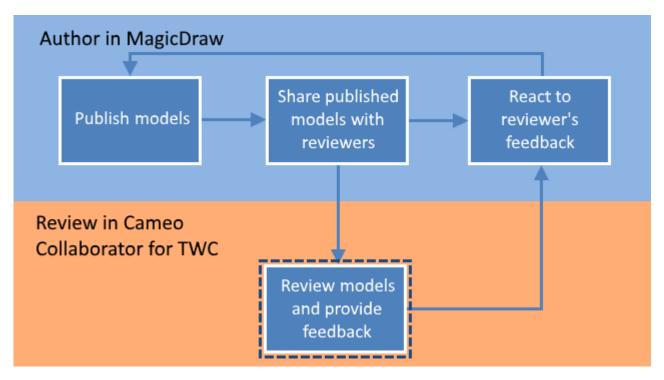
## Reviewing documents and providing feedback

After an author shares a published model, you can start reviewing the model and give feedback to the author.

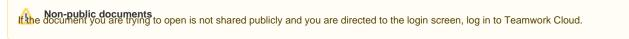


When you are provided with the link to a published model, you can review it and give feedback.

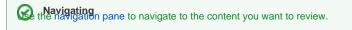
You can provide feedback in a form of textual and graphical comments. Textual comments can be written for any element, including its properties displayed on the content pane. Graphical comments can be drawn on all images, e.g., diagrams, maps, and matrices.

To review a published model and give feedback

1. Open the Cameo Collaborator document you want to review.



- 2. Do the following:
  - Review the document, including its structure, element characteristics, and diagrams.



- Write textual comments for individual items on the content pane.
- Draw on diagrams to give graphical comments.
- Write replies, if there are other reviewer's or author's comments.
- Resolve comments.
- 3. When you finish, notify the author so that he/she can react to your feedback.

When an author updates a model and/or replies to your comments, you can repeat the cycle shown in the figure above.

## Related pages

- Sharing document links
- Reacting to feedback
- · Working with comments in Cameo Collaborator